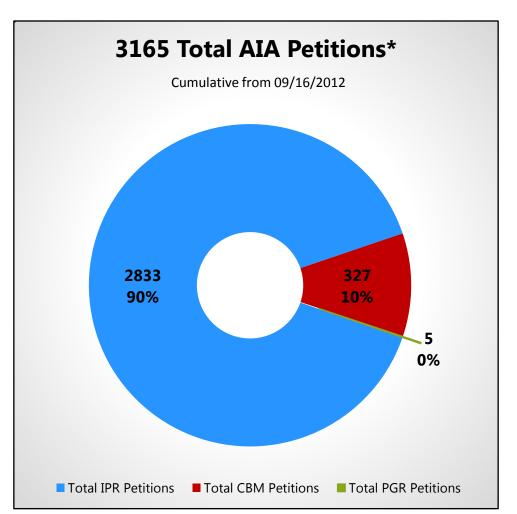
Patent Trial and Appeal Board Statistics

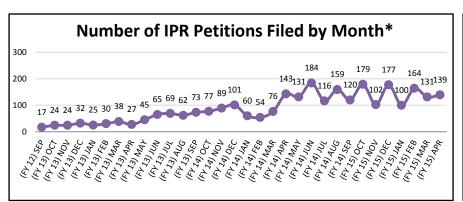
4/30/2015

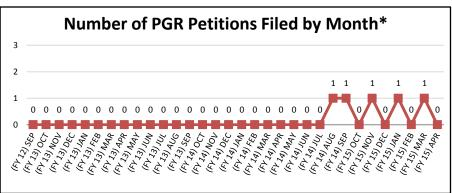


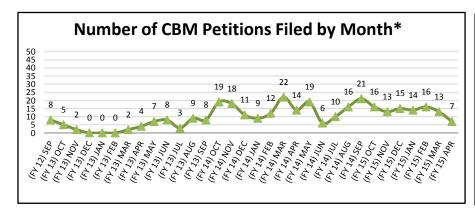


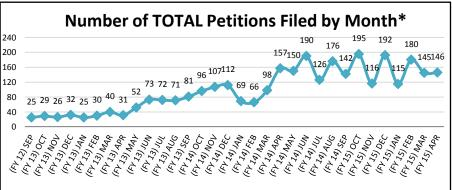
This pie chart shows the total number of cumulative AIA petitions filed to date broken out by trial type (i.e., IPR, CBM, and PGR).





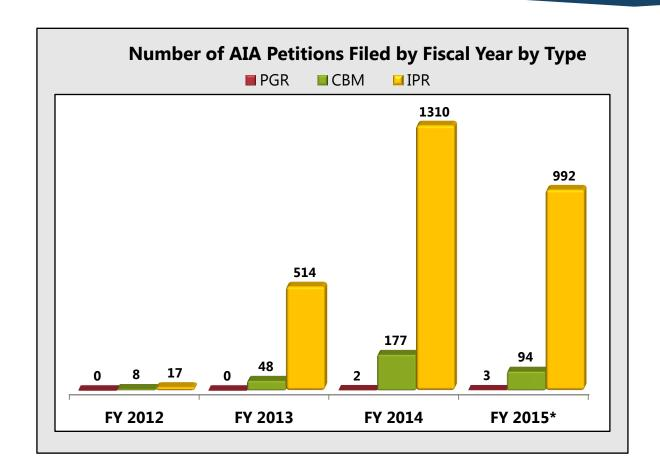






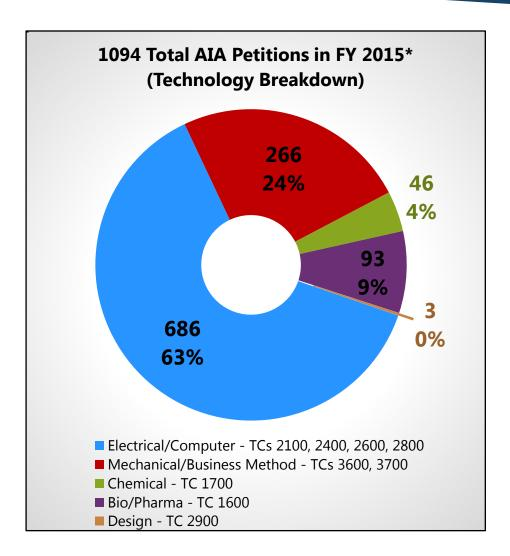
These line graphs display the number of IPR, CBM, and PGR petitions filed each month and the total number of all petitions filed each month from the effective date of the AIA trial provisions.

^{*}Data current as of: 4/30/2015



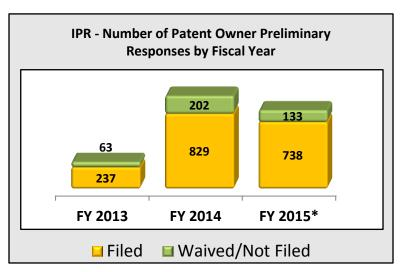
This bar graph depicts the number of AIA petitions filed each fiscal year, with each bar showing the filings for that fiscal year by trial type (i.e., IPR, CBM, and PGR).

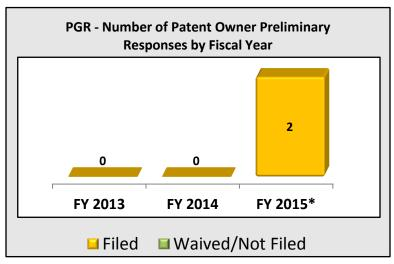


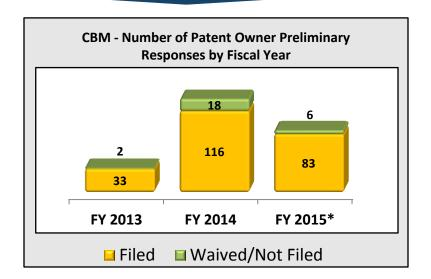


This pie chart shows the total number of AIA petitions filed in the current fiscal year to date as well as the number and percentage of these petitions broken down by technology.

*Data current as of: 4/30/2015

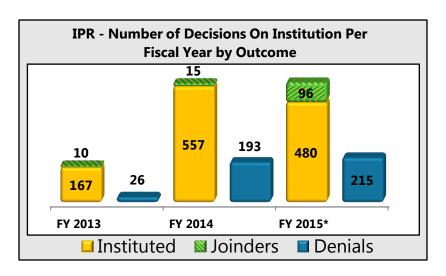


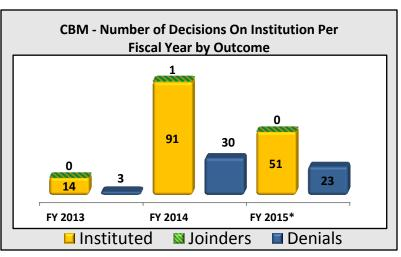


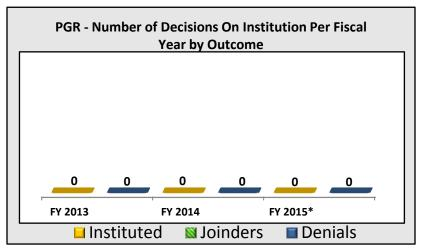


These three sets of bar graphs show the number of patent owner preliminary responses filed and waived/not filed each fiscal year in IPR, CBM, and PGR proceedings.



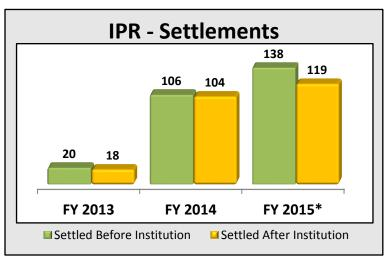


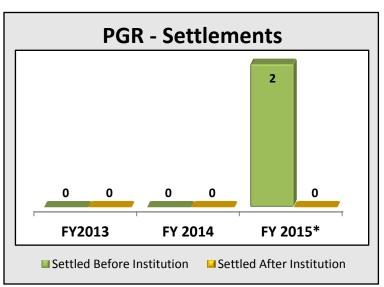


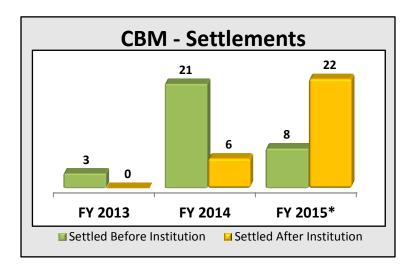


These three sets of bar graphs show the number of decisions on institution by fiscal year broken out by trials instituted (including joinders) and trials denied in IPR, CBM, and PGR proceedings. A trial that is instituted in part is counted as an institution in these bar graphs.





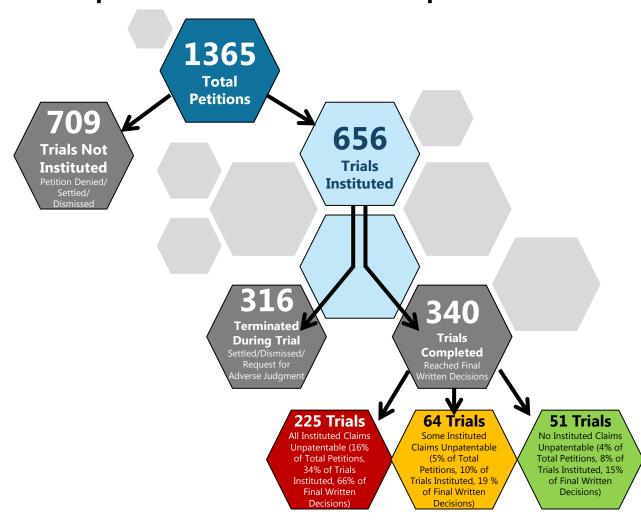




These three sets of bar graphs show settlements in AIA trials broken down by settlements that occurred prior to institution and settlements that occurred after institution in IPR, CBM, and PGR proceedings.



Disposition of IPR Petitions Completed to Date*

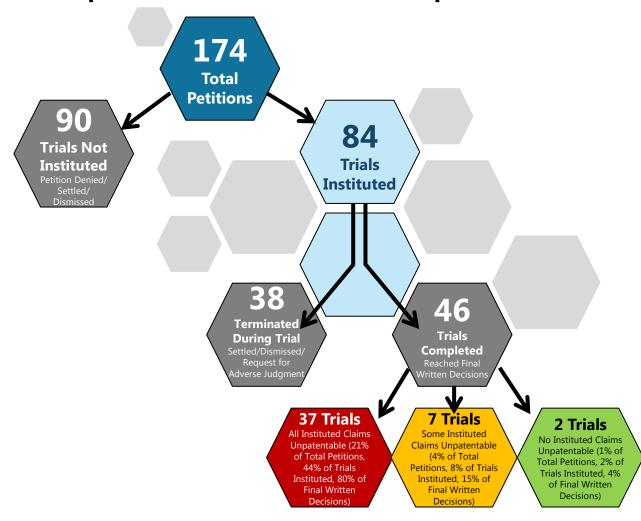


Narrative:

This graph shows a stepping stone visual depicting the outcomes for all IPR petitions filed to-date that have reached a final disposition.

*Data current as of: 4/30/2015

Disposition of CBM Petitions Completed to Date*

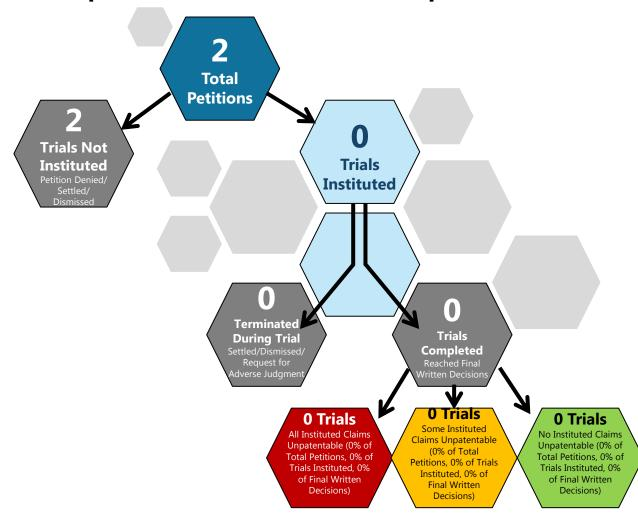


Narrative:

This graph shows a stepping stone visual depicting the outcomes for all CBM petitions filed to-date that have reached a final disposition.

*Data current as of: 4/30/2015

Disposition of PGR Petitions Completed to Date*



Narrative:

This graph shows a stepping stone visual depicting the outcomes for all PGR petitions filed to-date that have reached a final disposition.

*Data current as of: 4/30/2015

IPR Petitions Terminated to Date* ■876 Claims Found Patentable by PTAB in Final Written Decision ■3396 Claims Remaining Patentable (Not Subject to Final Written Decision) ■1236 Claims Cancelled or Disclaimed by Patent Owner ■4813 Claims Challenged but Not Instituted ■16075 Claims Not Challenged 29774 13699 8886 3378 **Claims Found Total Number of Unpatentable Claims Available** Claims **Claims** by PTAB in to be Challenged Challenged Instituted **Final Written** within 937 Decision Petitions

Narrative:

This visual contains four vertical bars. The first bar shows the total number of claims available to be challenged in all of the terminated IPR petitions. The second bar shows the total number of claims actually challenged and not challenged. The third bar shows the total number of claims on which trial was instituted and not instituted. The fourth bar shows: the total number of claims found unpatentable in a final written decision; the number of claims canceled or disclaimed by patent owner; the number of claims remaining patentable (not subject to a final written decision); and the number of claims found patentable by PTAB in a final written decision

Note: Petitions terminated does not included petitions denied.



CBM Petitions Terminated to Date* ■37 Claims Found Patentable by PTAB in Final Written Decision ■649 Claims Remaining Patentable (Not Subject to Final Written Decision) ■92 Claims Cancelled or Disclaimed by Patent Owner ■983 Claims Challenged but Not Instituted ■ 1899 Claims Not Challenged 4548 2649 1666 888 **Total Number of Claims Found Claims Available to** Unpatentable **Claims Claims** be Challenged by PTAB in Challenged Instituted within 118 **Final Written Petitions** Decision

Narrative:

This visual contains four vertical bars. The first bar shows the total number of claims available to be challenged in all of the terminated CBM petitions. The second bar shows the total number of claims actually challenged and not challenged. The third bar shows the total number of claims on which trial was instituted and not instituted. The fourth bar shows: the total number of claims found unpatentable in a final written decision: the number of claims canceled or disclaimed by patent owner; the number of claims remaining patentable (not subject to a final written decision); and the number of claims found patentable by PTAB in a final written decision

Note: Petitions terminated does not included petitions denied.



