#### UNITED STATES PATENT AND TRADEMARK OFFICE

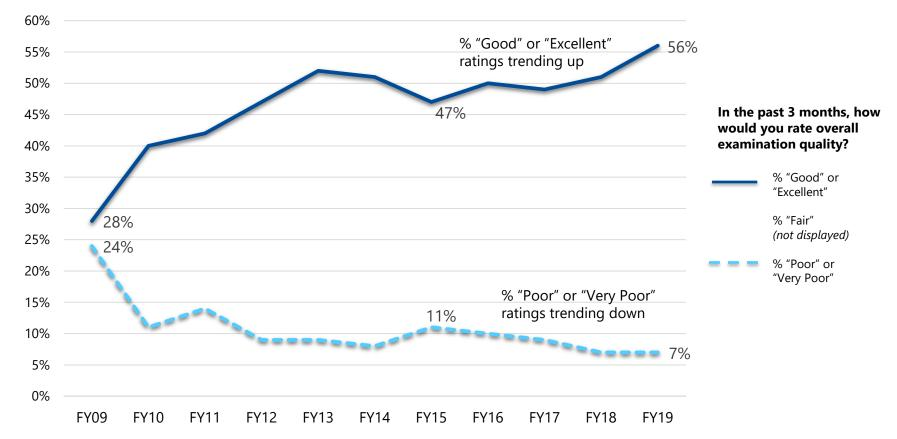


## **Patents Quality Metrics**

Martin Rater November 14, 2019 Patent Public Advisory Committee quarterly meeting

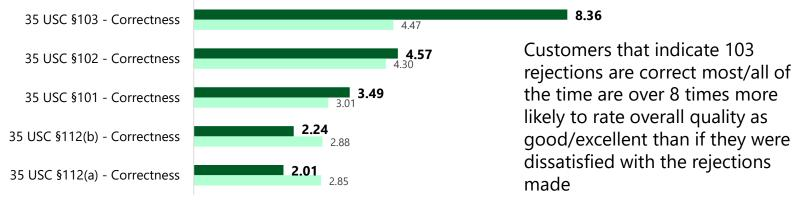
> UNITED STATES PATENT AND TRADEMARK OFFICE

#### **Customer perceptions of overall quality**



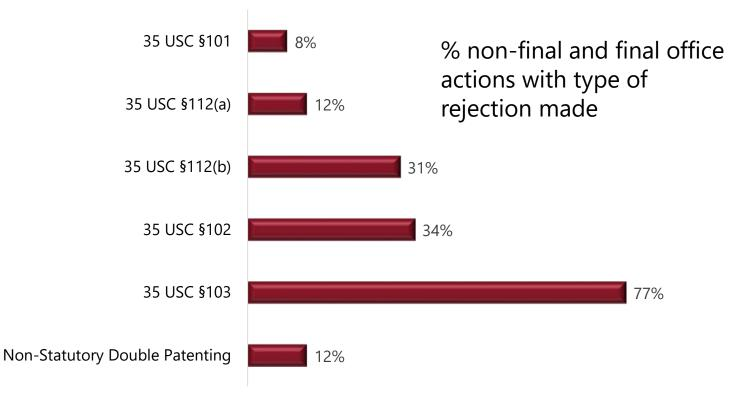
#### **Key drivers of customer perceptions**

- Odds ratios
  - if customer rates rejection type to be correct "most/all of the time", how much more likely will they be to rate overall quality as "good/excellent"?
- As with internal review findings, correctness of 35 USC §103 rejections drives overall quality metrics
  - impact of 35 USC §103 rejections has risen significantly since end of FY2018

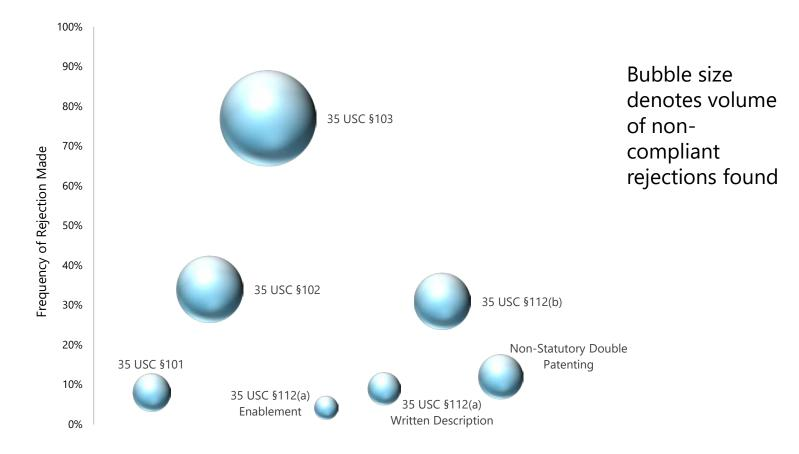


Odds Ratio - EOY19
Odds Ratio - EOY18

## **Rejections made**

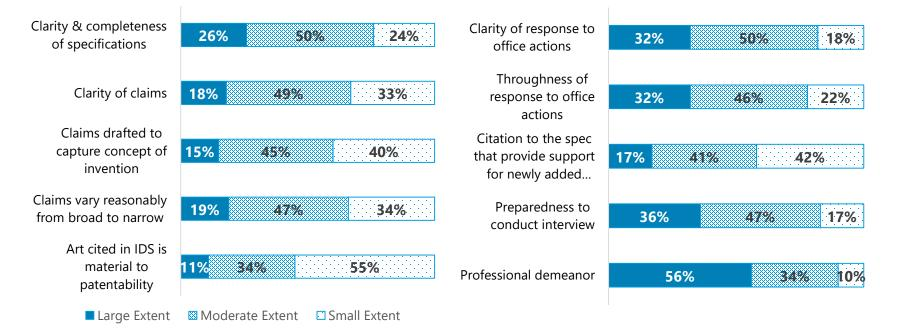


#### **Internal review findings**



# External factors impacting quality examination: examiner perceptions

Consider your interactions with applicants and/or their agents/attorneys. To what extent did they facilitate high-quality patent prosecution with respect to...?



#### **Preventive and corrective actions**

- Examiner training
  - Technical training
  - Refresher & Masters Level
  - Non-patent literature training
  - Technology Center specific trainings
  - Examiner Quality Chat series
- Applicant training opportunities
- Technology Center Quality Action Plans



## Thank you!

#### **Martin Rater**

Chief Statistician, USPTO

martin.rater@uspto.gov (571) 272-5966 www.uspto.gov