Trademarks organization performance

David Gooder Commissioner for Trademarks

> UNITED STATES PATENT AND TRADEMARK OFFICE

Agenda

- Trademarks update
 - Personnel
 - Business operations metrics
- Trademarks financial performance
- Trademarks FY 2021 priorities
- Trademark Modernization Act
- Boosting register protection
- IT modernization
- Questions and wrap-up

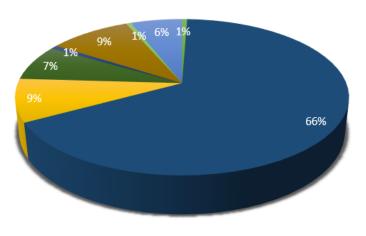


Trademarks staffing

1014 employees (7% of USPTO)674 examining attorneys (66% of Trademarks)100% of employees have the option to telework during the pandemic

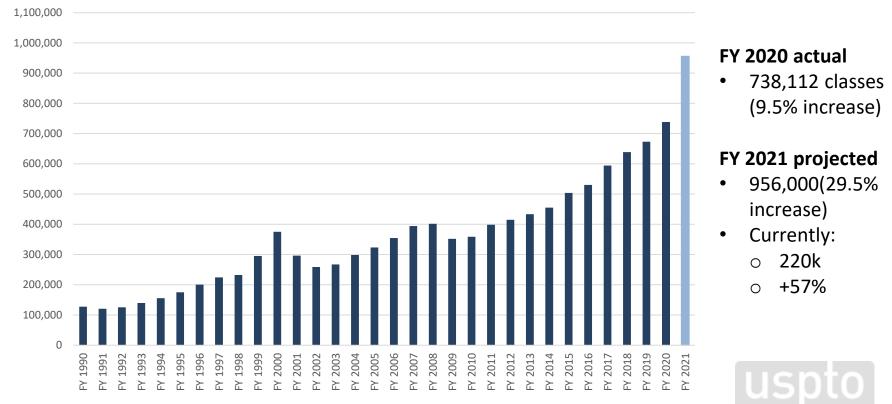
1% Executives

- 66% Examining Attorneys
- 9% Managers/Supervisors
- 12% Staff Attorneys
- 1% TM Admin/Info Specialists/Secretaries
- 4% Paralegals/Specialist/LIEs
- 1% Librarians
- 6% Program/Business/Web/Visual Info Analysis





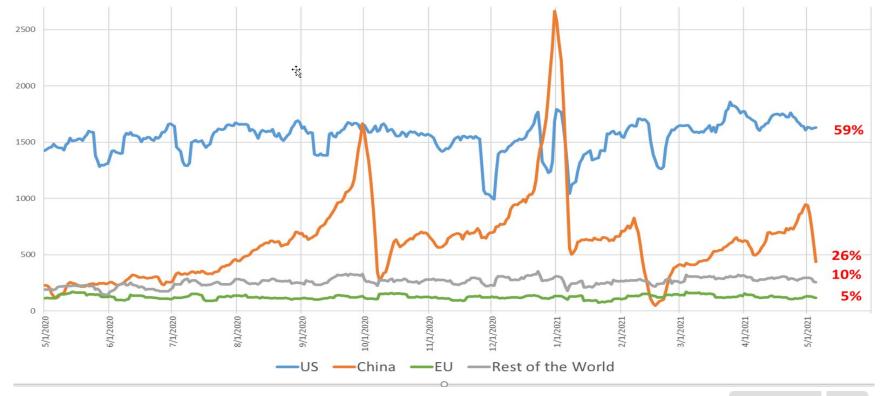
Trademark application filing levels



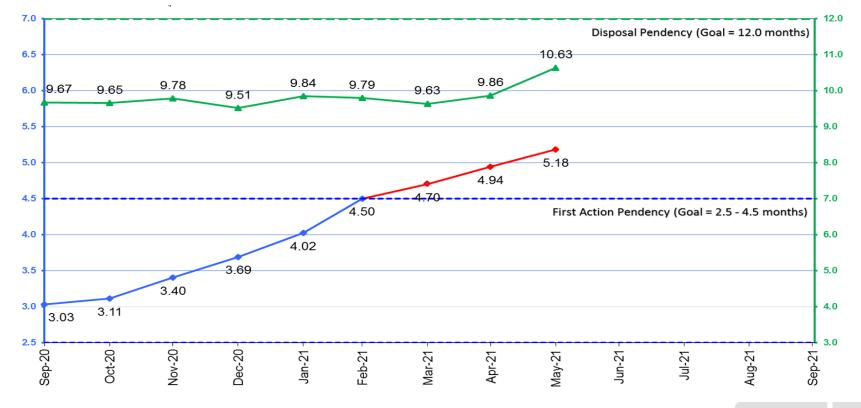
Monthly growth rates – still growing! FY 2021 EY 2020 449b 3396 3396 3296 3% -196 -296 October November December January February March April May June August September October November December January February March April

USPTO application filings origins: U.S., China, European Union, and rest of the world

10



FY 2021 first action pendency



Months

Trademarks performance: quality

FY 2020 Trademarks performance measures	FY 2021 targets	FY 2021 Results*
First action compliance In-process review evaluation of the statutory bases for which the USPTO raises issues and/or refuses marks for registration based on the first office action	95.5%	96.2
Final action compliance In-process review evaluation of the statutory bases for which the USPTO raises issues and/or refuses marks for registration based on the examining attorney's approval or denial of the application	97.0%	98.8 %
Exceptional office action Measure indicating the comprehensive quality of the first office action search, evidence, writing, and decision making	50.0%	52.0%

