F16L

PIPES; JOINTS OR FITTINGS FOR PIPES; SUPPORTS FOR PIPES, CABLES OR PROTECTIVE TUBING; MEANS FOR THERMAL INSULATION IN GENERAL

Definition statement

This place covers:

- Methods and machines for laying pipes (F16L 1/00)
- Devices to support, fix or hold pipes (F16L 3/00)
- Pipes: conduits of closed cross-section which are specially adapted to convey fluids, material or objects (F16L 9/00 and F16L 11/00)
- Joints between pipes (F16L 13/00 F16L 41/00, F16L 47/00, F16L 49/00)
- Energy and noise absorbers associated with pipes (F16L 55/02-F16L 55/055)
- Means for stopping flow from or in pipes (<u>F16L 55/10</u>-<u>F16L 55/136</u>)
- Devices for covering leaks in pipes (F16L 55/16-F16L 55/179)
- Pipe pigs primarily for repairing pipes (F16L 55/26-F16L 55/48)
- Protection of pipes against wear, heat, cracking, buckling and corrosion (<u>F16L 57/00</u> and <u>F16L 58/00</u>)
- Thermal insulation of pipes, or in general, e.g. when no other special application of the insulation is given (F16L 59/00)
- Tubular bodies that are not used to carry fluid, material or objects, e.g. pipes for scaffoldings, or furniture are only classified in the associated field, e.g. scaffoldings or furniture.
- If the pipe or connection is adapted for a specific use, it is only classified in the use field (e.g. medical connectors, microconnectors or vacuum cleaners)
- Documents that concern the specific material or a specific use for thermal insulation are classified in the specific fields for the material or use (e.g. fridges, building panels or motor compartments)

The class is divided in the following main groups

```
F16L 1/00 Laying of pipes
```

F16L 3/00 Fixation of pipes

F16L 5/00 Pipes passing through walls

F16L 7/00 Pipe support inside other pipes

F16L 9/00 Rigid pipes

F16L 11/00 Hoses (the product)

F16L 13/00 Non-disconnectable pipe-joints (not made of plastic material)

F16L 15/00 Screw-threaded joints

F16L 17/00 Sealing by fluid pressure

F16L 19/00 Connection of pipes with swivel nuts

F16L 21/00 Male-female couplings

F16L 23/00 Flanged joints

F16L 25/00 Special types of connections for pipes (not in F16L 13/00-F16L 23/00)

<u>F16L 27/00</u> Adjustable joints (e.g. for allowing movements)

F16L (continued)Definition statement

<u>F16L 29/00</u> ა	Joints with	cut-off	means
---------------------	-------------	---------	-------

F16L 31/00 Connection of two hoses or two flexible sleeves

F16L 33/00 Connection of hoses to rigid members

F16L 35/00 Safety connections of hoses

F16L 37/00 Quick-acting couplings

F16L 39/00 Multiple/double-walled joints of fittings for pipes or hoses

F16L 41/00 Branching pipes or joining pipes to walls or pipes

F16L 43/00 Bends

F16L 45/00 Pipe units with apertures

F16L 47/00 Connection of plastic pipes; Connectors made of plastic

F16L 49/00 Connection of pipes or to pipes of brittle material

F16L 51/00 Expansion compensation devices (e.g. thermal expansion)

F16L 53/00 Heating/cooling pipes or pipe-systems

<u>F16L 55/00</u> Energy absorbers, noise absorbers, means for plugging pipes, pigs, repairing pipes etc.

F16L 57/00 Protection of pipes, e.g. against external/internal damage or wear

F16L 58/00 Protection of pipes against corrosion of incrustation (e.g. by coatings)

F16L 59/00 Thermal insulations

References

Informative references

Watering gardens, fields, sports grounds, or the like, e.g. perforated pipelines	A01G 25/00
Vacuum cleaners, e.g. corrugated hoses; leaning machines, e.g. hose connections combined with electrical contacts, steam hoses with cables for steam ironing	<u>A47L</u>
Connectors in the medical field, e.g. catheters	<u>A61M</u>
Fire fighting; fire fighting hoses; sprinkler systems	<u>A62C</u>
Micro/macro connectors, e.g. for lab on chip	<u>B01L</u>
Sprayers	<u>B05B</u>
Cleaning of pipes	<u>B08B</u>
Air conditioning ducts in vehicles	<u>B60H</u>
Fuel conduits in vehicles, connections to LPG tank	B60K 15/00
Fixing of hoses or cables in motors vehicles	<u>B60R</u>
Arrangement of piping or air hoses for brake systems	B60T 17/04
Pipe laying ships	<u>B63B</u>

Containers/bags/vessels/tanks Connections to containers in general; Closing straps	B65D
Bends for conveying concrete	<u>B65G</u>
Wear protection for bends for conveying concrete	B65G 53/52
LPG couplings/filling nozzles/ Transferring fluids, e.g. fuel from bulk to vehicles or portable containers	B67D
Dispensing fluids, e.g. filling bottles or cans	B67D 1/00
Fastening of pipes or cables to bridges	E01D 19/00
Couplings for dredgers	E02F 3/3609
Domestic plumbing: shower hoses; toilet installations; drainage; Sewage	E03C, E03D, E02B, E03F
Downpipes for roof drainage, fixing means therefore	E04D
Vertical ducts, channels in buildings, e.g. chimneys	E04F
Fluid concrete transport	E04G
Air ducts for ventilation of mines or tunnels, connections therefore	E21F 1/04
Suspension devices for tubes or the like in mines or tunnels	E21F 17/00
Exhaust pipes	F01N
Air intake in motor engines, e.g. ducts between motor and filter	<u>F02M</u>
Fixing devices, e.g. hollow screws	<u>F16B</u>
Valves	<u>F16K</u>
Conduits, junctions for lubrication systems	F16N 21/00
Connections to gas tanks	<u>F17C</u>
Pipelines/pipe systems	<u>F17D</u>
Water tubes of steam boilers	F22B 37/00
Joints, connection for chimneys or flues	F23J 13/00
Hot water systems, central heating, e.g. distributors for heating built up from modules	F24D
Ducting arrangements for air-conditioning	F24F 13/02
Heat exchangers	F28D
Sealing elements into header boxes or end plates of heat-exchangers	F28F 9/00
Pipes in nuclear reactors	G21C 15/00
Installation of electric cables, e.g. cable or pipe binders, cable or pipe channels	H02G

Special rules of classification

- Classification is not allocated when the features in the document concerning this subclass are
 obviously of no technical value, or a mere reference (e.g. if in a document it is mentioned that the
 connection can be also made by gluing, welding, screwing... without a further relevant technical
 information)
- Documents mainly concerning the material of the pipe or hose are classified in main groups F16L 9/00 or F16L 11/00
- There is a horizontal indexing scheme for further details not related to a specific CPC group:

Uses or applications of pigs or moles F16L 2101/00

Special arrangements for pipe couplings F16L 2201/00

F16L 1/00

Laying or reclaiming pipes; Repairing or joining pipes on or under water

References

Application-oriented references

Examples of places where the subject matter of this place is covered when specially adapted, used for a particular purpose, or incorporated in a larger system:

Laying sewer pipes	E03F 3/06
Laying sewer pipes in earth boreholes or wells	<u>E21B</u>

Informative references

Attention is drawn to the following places, which may be of interest for search:

Lining of pipes, replacement of damaged part of a pipe, replacing an existing pipe with a new pipe, wherein the old pipe is being ruptured	F16L 55/16
Soldering or welding	<u>B23K</u>
Pipe laying ships	<u>B63B</u>
Lifting-gear and load-engaging elements	<u>B66</u>
Hydraulic installations, soil drainage	<u>E02B</u>
Excavations or underwater constructions	<u>E02D</u>
Machines for digging trenches in combination with pipe-assembly	<u>E02F</u>
Tunnelling	<u>E21D</u>
Laying electric, or combined optical and electric, cables	<u>H02G</u>

F16L 1/0246

{at a certain height off the ground}

Definition statement

This place covers:

Pipes passing over streets or bodies of water

F16L 1/038

the pipes being made in situ

Definition statement

This place covers:

Methods of laying pipes wherein the material which forms the pipe later, takes the pipe-shape at the building site, e.g. concrete

References

Limiting references

This place does not cover:

Pipe laying methods wherein the pipe is made by connecting together	F16L 1/036
short pipe pieces	

F16L 1/12

Laying or reclaiming pipes on or under water

References

Informative references

Attention is drawn to the following places, which may be of interest for search:

Buoyant hoses	F16L 11/133
---------------	-------------

F16L 1/123

{Devices for the protection of pipes under water}

Definition statement

This place covers:

protection against fishing, cortex induced vibrations

References

Informative references

Attention is drawn to the following places, which may be of interest for search:

Protection of pipes in general	F16L 57/00
--------------------------------	------------

F16L 1/15

vertically

Definition statement

This place covers:

pipes that stay vertically, for example: riser pipes

F16L 1/161

{the pipe being composed of sections of short length}

Definition statement

This place covers:

e.g.pipe laying methods wherein the pipe segments are joined together on the bottom of the body of water.

F16L 1/20

Accessories therefor, e.g. floats, weights

References

Informative references

Attention is drawn to the following places, which may be of interest for search:

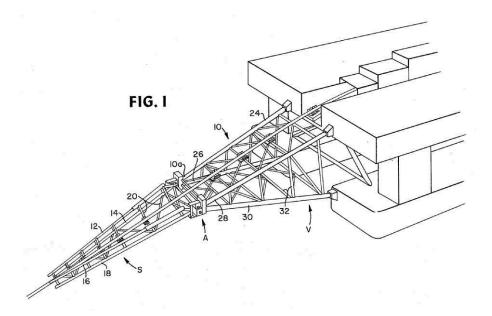
Buoys B63B 22/00

F16L 1/225

Stingers

Definition statement

This place covers:



F16L 1/23

Pipe tensioning apparatus

Definition statement

This place covers:

clamping devices holding the pipe during laying

F16L 1/235

Apparatus for controlling the pipe during laying

Definition statement

This place covers:

e.g. checking welding seams or coatings just before laying of the pipe

F16L 1/24

Floats; Weights

References

Informative references

Attention is drawn to the following places, which may be of interest for search:

Floats per se	B63B 22/00
Salvaging sunken vessels or underwater object	B63C 7/00

F16L 1/26

Repairing or joining pipes on or under water

References

Informative references

Attention is drawn to the following places, which may be of interest for search:

Buoyant hoses	F16L 11/133
Joints per se	<u>F16L 13/00</u> – <u>F16L 49/00</u>
Joining pipes to underwater installations	<u>E21B</u>

F16L 3/00

Supports for pipes, cables or protective tubing, e.g. hangers, holders, clamps, cleats, clips, brackets (anchors for holding pipes on or under the ground F16L 1/06; {sound-damping supports F16L 55/035; supports for insulated pipes F16L 59/135})

References

Limiting references

This place does not cover:

Anchors for holding pipes on or under the ground	F16L 1/06
Sound-damping supports	F16L 55/035
Supports for insulated pipes	F16L 59/135

Informative references

Holders for pipes passing through walls or partitions	F16L 5/00
	i

for supporting or guiding the pipes, cables or protective tubing, between relatively movable points, e.g. movable channels

References

Informative references

Attention is drawn to the following places, which may be of interest for search:

Hauling- or hoisting-chains with arrangements for holding electric cables,	F16G 13/16
hoses or the like	

F16L 3/015

using articulated- or supple-guiding elements

References

Informative references

Attention is drawn to the following places, which may be of interest for search:

Cranes with means for transmitting pneumatic, hydraulic or electric power	B66C 13/12
to movable parts or devices	

F16L 3/04

and pressing it against a wall or other support

References

Informative references

Attention is drawn to the following places, which may be of interest for search:

Staples	F16B 15/00
---------	------------

F16L 3/1033

{with two members engaging the pipe, cable or tubing, the two members being joined only on one side of the pipe}

Definition statement

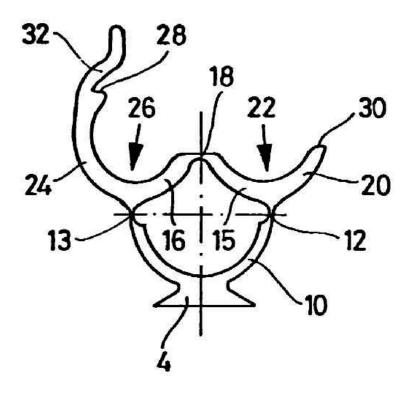
This place covers:

e.g. pipe clamps made of two parts, the parts being connected on one side and the opposite side stays open

{with a pair of arms moved automatically to closed position by overcenter spring}

Definition statement

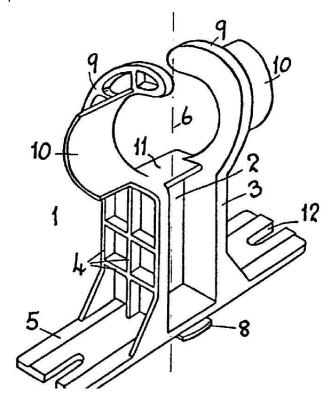
This place covers:



{the pipe being fixed by rotation of an element}

Definition statement

This place covers:

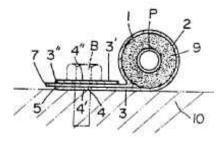


F16L 3/123

and extending along the attachment surface

Definition statement

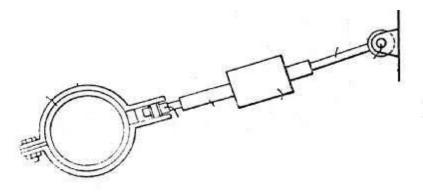
This place covers:



the transverse movement being converted to a rotational movement (F16L 3/215 takes precedence)

Definition statement

This place covers:



References

Limiting references

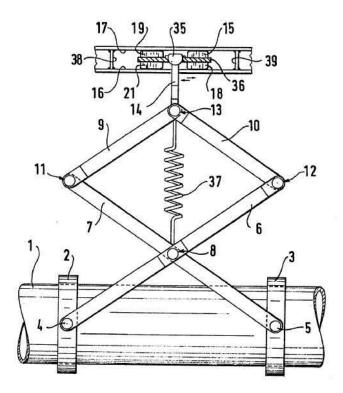
This place does not cover:

Movement of the pipes being hydraulically or electrically controlled	F16L 3/215
--	------------

{the axis of each spring being parallel with the direction of the movement of the pipe}

Definition statement

This place covers:

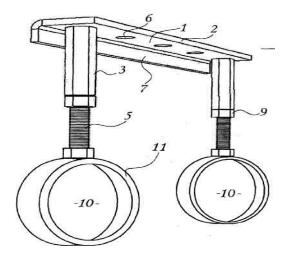


{having brackets connected together by means of a common support}

Definition statement

This place covers:

Support for supporting a number of parallel pipes at intervals, wherein the brackets and support are originally two different parts

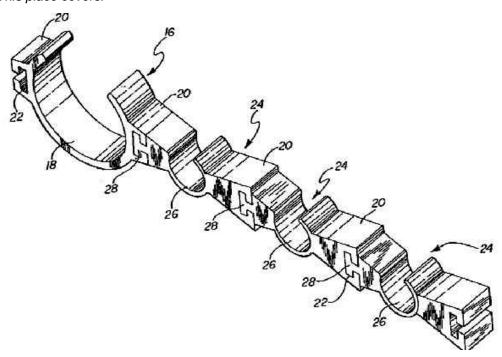


F16L 3/222

{having single supports directly connected together}

Definition statement

This place covers:

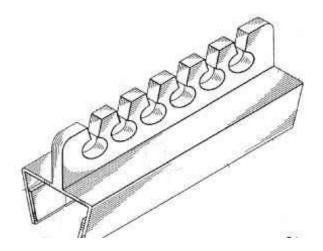


each support having one transverse base for supporting the pipes (<u>F16L 3/23</u>, <u>F16L 3/237</u> take precedence)

Definition statement

This place covers:

one integral support for all pipes



References

Limiting references

This place does not cover:

Supports for a bundle of pipes or a plurality of pipes placed side by side in contact with each other	F16L 3/23
Supports for two pipes only	F16L 3/237

F16L 5/00

Devices for use where pipes, cables or protective tubing pass through walls or partitions ({passing insulated pipes through walls <u>F16L 59/121;</u>} arrangements for leading electric cables or lines through walls, floors or ceilings <u>H02G 3/22</u>)

References

Limiting references

This place does not cover:

Passing insulated pipes through walls	F16L 59/121
Arrangements for leading electric cables or lines through walls, floors or ceilings	H02G 3/22

Application-oriented references

Examples of places where the subject matter of this place is covered when specially adapted, used for a particular purpose, or incorporated in a larger system:

For steam boilers	F22B 37/105
-------------------	-------------

Informative references

Attention is drawn to the following places, which may be of interest for search:

Joining pipes to walls	F16L 41/00
Joining plastic pipes to walls	F16L 47/26
Sealing elements into header boxes or end plates of heat-exchangers	F28F 9/00

Holders for pipes passing through walls or partitions

F16L 7/00

Supporting of pipes or cables inside other pipes or sleeves, e.g. for enabling pipes or cables to be inserted or withdrawn from under roads or railways without interruption of traffic (sleeves for supporting pipes, cables or protective tubing, between relatively movable points F16L 3/01, {fixation devices of optical cables in ducts G02B 6/508, installation of electric cables H02G 1/08})

References

Limiting references

This place does not cover:

Sleeves for supporting pipes, cables or protective tubing, between relatively movable points	F16L 3/01
Fixation devices of optical cables in ducts	G02B 6/508
Installation of electric cables	H02G 1/08

F16L 9/00

Rigid pipes

References

Informative references

Attention is drawn to the following places, which may be of interest for search:

Steam boiler tubes	F22B 37/10
--------------------	------------

F16L 9/02

of metal (F16L 9/16 - F16L 9/22 take precedence)

References

Limiting references

This place does not cover:

Rigid pipes wound from sheets or strips, with or without reinforcement	F16L 9/16
Rigid pipes obtained by bending a sheet longitudinally and connecting the edges	F16L 9/17

Limiting references

Double-walled pipes; Multi-channel pipes or pipe assemblies	F16L 9/18
Rigid pipes made of sound-absorbing materials or with sound-absorbing structure	F16L 9/21
Rigid pipes composed of a plurality of segments	F16L 9/22

Informative references

Attention is drawn to the following places, which may be of interest for search:

Finned pipes	F28F

F16L 9/06

Corrugated pipes

References

Informative references

Attention is drawn to the following places, which may be of interest for search:

	i
Corrugated flexible pipes	<u>F16L 11/15</u>

F16L 9/08

of concrete, cement, or asbestos cement, with or without reinforcement (F16L 9/16 - F16L 9/22 take precedence)

References

Limiting references

This place does not cover:

Rigid pipes wound from sheets or strips, with or without reinforcement	F16L 9/16
Rigid pipes obtained by bending a sheet longitudinally and connecting the edges	F16L 9/17
Double-walled pipes; Multi-channel pipes or pipe assemblies	F16L 9/18
Rigid pipes made of sound-absorbing materials or with sound-absorbing structure	<u>F16L 9/21</u>
Rigid pipes composed of a plurality of segments	F16L 9/22

Informative references

Shaping clay or other ceramic compositions, slag or mixtures containing	<u>B28B</u>
cementitious material	

F16L 9/16

wound from sheets or strips, with or without reinforcement

References

Informative references

Attention is drawn to the following places, which may be of interest for search:

Making wound paper articles	<u>B31C</u>
-----------------------------	-------------

F16L 9/18

Double-walled pipes; Multi-channel pipes or pipe assemblies

References

Informative references

Attention is drawn to the following places, which may be of interest for search:

Joints therefor	F16L 39/00
-----------------	------------

F16L 9/22

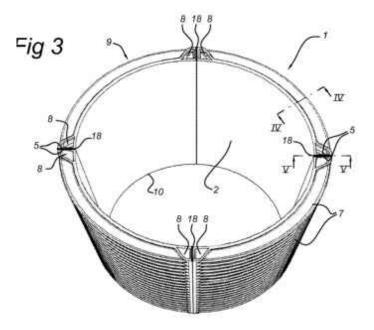
Pipes composed of a plurality of segments

Glossary of terms

In this place, the following terms or expressions are used with the meaning indicated:

The term "segments" means radial segments, not axial segments

This group covers e.g.



F16L 11/00

Hoses, i.e. flexible pipes

References

Application-oriented references

Examples of places where the subject matter of this place is covered when specially adapted, used for a particular purpose, or incorporated in a larger system:

Suction-cleaner hoses	A47I 9/24
Cubility dicarior ricede	1 1 1 2 0/2 1

Informative references

Attention is drawn to the following places, which may be of interest for search:

Hose-like supports for pipes, cables or protective tubing, between	F16L 3/01
relatively movable points	

F16L 11/082

{two layers}

Definition statement

This place covers:

e.g. hoses with two layers of helically wound cord or wire

F16L 11/083

{three or more layers}

Definition statement

This place covers:

e.g. hoses with three or more layers of helically wound cord or wire

F16L 11/086

{two layers}

Definition statement

This place covers:

e.g. hoses with two braided layers

F16L 11/087

{three or more layers}

Definition statement

This place covers:

e.g. hoses with three of more braided layers

F16L 11/11

with corrugated wall {(F16L 11/24 takes precedence)}

Definition statement

This place covers:

corrugated hoses made from elastic material

References

Limiting references

This place does not cover:

Corrugated hoses wound from strips or bands

F16L 11/24

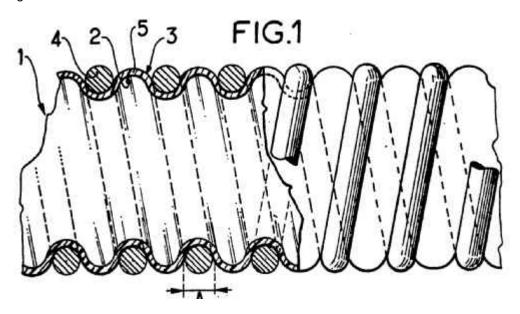
F16L 11/115

having reinforcements not embedded in the wall

Definition statement

This place covers:

e.g.



Non-disconnectible pipe-joints, e.g. soldered, adhesive or caulked joints (joints for rigid pipes of plastics F16L 47/00; {non-disconnectible pipe-joints to walls or other pipes, the joined pipe axis being perpendicular to the plane of the wall or to the axis of the other pipe F16L 41/082})

References

Limiting references

This place does not cover:

Non-disconnectible pipe-joints to walls or other pipes, the joined pipe axis being perpendicular to the plane of the wall or to the axis of the other pipe	
Non-disconnectible joints for rigid pipes of plastics	F16L 47/00

F16L 13/007

specially adapted for joining pipes of dissimilar materials {(joints between metal and plastic pipes F16L 47/24)}

References

Limiting references

This place does not cover:

Joints between metal and plastic pipes	F16L 47/24
--	------------

Informative references

Attention is drawn to the following places, which may be of interest for search:

Disconnectible joints for pipes of dissimilar materials	F16L 25/0072
Diocentification of pipes of dicentificationals	1 102 20/0012

F16L 13/02

Welded joints

References

Informative references

Arc welding of curved planar seams	B23K 9/028
------------------------------------	------------

Soldered joints {(specially adapted for connecting metal hoses to rigid members F16L 33/26)}

References

Limiting references

This place does not cover:

Joints specially adapted for connecting metal hoses to rigid members	F16L 33/26
l ,	1

Informative references

Attention is drawn to the following places, which may be of interest for search:

Soldering metal	B23K 1/00
-----------------	-----------

F16L 13/14

made by plastically deforming the material of the pipe, e.g. by flanging, rolling

References

Informative references

Attention is drawn to the following places, which may be of interest for search:

Working of metal tubes without essentially removing material	<u>B21D</u>
-	

F16L 15/00

Screw-threaded joints {(hose connections with parts screwed directly on or into the hose $\underline{F16L\ 33/24}$; joining pipes to wall $\underline{F16L\ 41/00}$)}; Forms of screw-threads for such joints

References

Limiting references

This place does not cover:

Hose connections with parts screwed directly on or into the hose	F16L 33/24
Joining pipes to walls	F16L 41/00

Application-oriented references

Examples of places where the subject matter of this place is covered when specially adapted, used for a particular purpose, or incorporated in a larger system:

Screw threaded connections for drilling rods (drill hammer)	E21B 17/042
Casing joints used in deep-drilling	E21B 17/08

Informative references

Attention is drawn to the following places, which may be of interest for search:

Lubricating compositions	<u>C10M</u>
--------------------------	-------------

F16L 15/08

with supplementary elements (F16L 15/04, {F16L 41/00 and F16L 43/02}) take precedence)

Definition statement

This place covers:

screw threaded connections with supplementary elements, e.g. additional locking elements. Not covered are screw threaded connections with supplementary elements which form a sealing.

References

Limiting references

This place does not cover:

Screw-threaded joints with additional sealings	F16L 15/04
Branching pipes; Joining pipes to walls	F16L 41/00
Bends or siphons adapted to make use of special securing means	F16L 43/02

F16L 17/00

Joints with packing adapted to sealing by fluid pressure ({for hoses F16L 33/16;} compensating devices F16L 51/00)

References

Limiting references

This place does not cover:

Sealing by fluid pressure for hoses	F16L 33/16
Compensating devices	F16L 51/00

Informative references

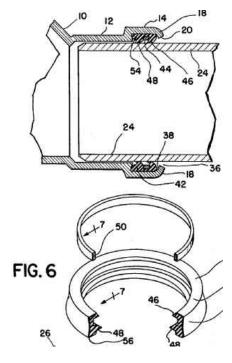
Sealing by fluid pressure for universal joints with partly spherical engaging surfaces	F16L 27/067
Joints allowing adjustment or movement only about the axis of one pipe	F16L 27/08
Joints comprising a flexible connection only	F16L 27/10
Joints allowing substantial longitudinal adjustment or movement	F16L 27/12
Couplings of the quick acting type	F16L 37/00
Sealings tightened by external pressure, inflatable packings	F16J 15/00

F16L 17/025

the sealing rings having radially directed ribs

Definition statement

This place covers:



Glossary of terms

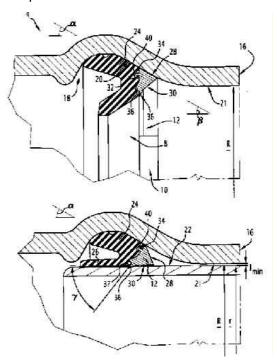
In this place, the following terms or expressions are used with the meaning indicated: the term "radially directed ribs" also includes the ribs which are deformed in axial direction upon connection

F16L 17/035

the sealing rings having two lips parallel to each other

Definition statement

This place covers:

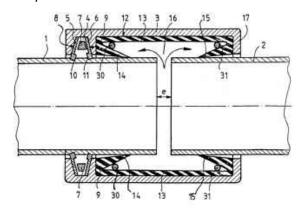


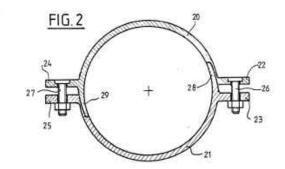
F16L 17/04

with longitudinally split or divided sleeve

Definition statement

This place covers:





F16L 17/10

the packing being sealed by the pressure of a fluid other than the fluid in or surrounding the pipe

References

Informative references

Expansion-compensation arrangements for pipe-lines	F16L 51/00
' '	

F16L 19/00

Joints in which sealing surfaces are pressed together by means of a member, e.g. a swivel nut, screwed on or into one of the joint parts ({screw-threaded joints F16L 15/00;} F16L 17/00 takes precedence; if using bolts or equivalent connecting means F16L 23/00; {electrically insulating F16L 25/02; adjustable joints, joints allowing movement F16L 27/00; specially adapted for pipes of brittle material F16L 49/06})

References

Limiting references

This place does not cover:

Screw threaded joints	F16L 15/00
Joints with packing adapted to sealing by fluid pressure	F16L 17/00
Flanged joints with sealing surfaces pressed together by bolts or equivalent connecting means	F16L 23/00
Electrically insulating joints	F16L 25/02
Adjustable joints, joints allowing movement	F16L 27/00
Specially adapted for pipes of brittle material	F16L 49/06

Special rules of classification

Looping references between <u>F16L 19/00</u> and <u>F16L 23/00</u> have been identified. Until this inconsistency is resolved, the current classification practice in CPC is as follows:

Flanged joints with sealing surfaces pressed together by means other than bolts or equivalent are classified only in <u>F16L 19/00</u>.

Flanged joints with sealing surfaces pressed together by bolts or equivalent are classified only in F16L 23/00.

F16L 19/0206

{the collar not being integral with the pipe}

Definition statement

This place covers:

Joints with flanges not forming part of the pipe body. This includes welded or screwed on flanges which are not considered to be integral with the pipe

F16L 19/061

{a pressure ring being arranged between the clamping ring and the threaded member or the connecting member}

Definition statement

This place covers:

connections having two rings

F16L 19/065

the wedging action being effected by means of a ring

Definition statement

This place covers:

connections having one ring

F16L 19/0653

{the ring being rotatably connected to one of the connecting parts}

Definition statement

This place covers:

connections wherein the ring rotates with the nut during the fastening

F16L 19/083

{the longitudinal cross-section of the ring not being modified during clamping}

Definition statement

This place covers:

connections wherein the ring being a split ring

F16L 19/10

the profile of the ring being altered

Definition statement

This place covers:

connection wherein the ring being no split ring

F16L 21/00

Joints with sleeve or socket (F16L 13/00, {F16L 15/00}, F16L 17/00, F16L 19/00, {F16L 25/0027, F16L 27/00, F16L 37/00} take precedence {; specially adapted to be made of plastics or to be used with pipes made of plastics F16L 47/06; specially adapted for pipes of brittle material F16L 49/02})

References

Limiting references

This place does not cover:

Non-disconnectable pipe-joints	F16L 13/00
Screw-threaded joints	F16L 15/00
Joints adapted to sealing by fluid pressure	F16L 17/00
Joints in which sealing surfaces are pressed together by means of a member, e.g. a swivel nut	F16L 19/00
Joints for pipes made of reinforced concrete	F16L 25/0027

Limiting references

Adjustable joints	F16L 27/00
Couplings of the quick-acting type	F16L 37/00
Joints with sleeve and socket specially adapted to be used with pipes of plastic	<u>F16L 47/06</u>
Joints with sleeve and socket specially adapted to be used with pipes of brittle material	F16L 49/02

Informative references

Attention is drawn to the following places, which may be of interest for search:

Devices for covering leaks in pipes or hoses	F16L 55/16
20 mode for develing loans in pipes of modes	1 102 00/10

F16L 23/00

Flanged joints (F16L 13/00, F16L 17/00, F16L 19/00 take precedence; adjustable joints F16L 27/00; for hoses F16L 33/00; couplings of the quick-acting type F16L 37/00; for double-walled or multi-channel pipes or assemblies F16L 39/00; connecting arrangements or other fittings specially adapted to be made of plastics or to be used with pipes made of plastics F16L 47/00; specially adapted for pipes of brittle material pipe F16L 49/00)

References

Limiting references

This place does not cover:

Non-disconnectable pipe joints	F16L 13/00
Joints adapted to sealing by fluid pressure	F16L 17/00
Flanged joints with sealing surfaces pressed together by means other than bolts or equivalent	F16L 19/00
Adjustable joints	F16L 27/00
For hoses	F16L 33/00
Couplings of the quick-acting type	F16L 37/00
For double-walled or multi-channel pipes or assemblies	F16L 39/00
Connecting arrangements or other fittings specially adapted to be made of plastics or to be used with pipes made of plastics	F16L 47/00
Specially adapted for pipes of brittle material	F16L 49/00

Special rules of classification

Looping references between <u>F16L 19/00</u> and <u>F16L 23/00</u> have been identified. Until this inconsistency is resolved, the current classification practice in CPC is as follows:

Flanged joints with sealing surfaces pressed together by means other than bolts or equivalent are classified only in F16L 19/00.

Flanged joints with sealing surfaces pressed together by bolts or equivalent are classified only in F16L 23/00.

{Auxiliary devices}

Definition statement

This place covers:

devices for aligning, separating or locking of the flange connection

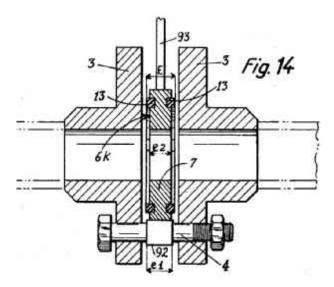
F16L 23/006

{Attachments}

Definition statement

This place covers:

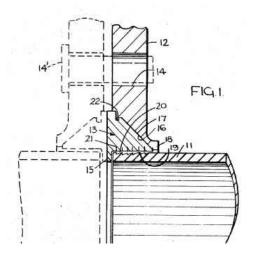
Attachments to the joints having no sealing or connection function e.g. measuring devices or valves that are attached to, or integrated in the flange



{the shoulder not being formed from the pipe}

Definition statement

This place covers:



References

Limiting references

This place does not cover:

Joints with sleeve and socket, where the pipe ends are overlapping:	F16L 21/08
---	------------

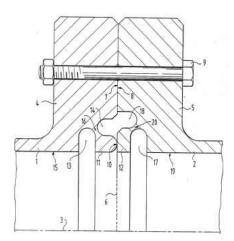
F16L 23/162

{the pipe ends abutting each other}

Definition statement

This place covers:

Joints where "pipe ends are abutting each other", which should be interpreted in the way that no extra sealing rings are present and there is surface to surface contact between the flanges



F16L 25/00

Constructive types of pipe joints not provided for in groups F16L 13/00 - F16L 23/00 (adjustable or allowing movement F16L 27/00; with fluid cut-off means F16L 29/00; quick-acting F16L 37/00; for double-walled or multi-channel pipes F16L 39/00; connecting arrangements or other fittings specially adapted to be made of plastics or to be used with pipes made of plastics F16L 47/00; specially adapted for pipes of brittle material F16L 49/00){; Details of pipe joints not otherwise provided for, e.g. electrically conducting or insulating means}

References

Limiting references

This place does not cover:

Adjustable joints	F16L 27/00
Joints with fluid cut-off means	F16L 29/00
Couplings of the quick-acting type	F16L 37/00
Joints or fittings for double-walled or multi-channel pipes or pipe assemblies	F16L 39/00
Specially adapted to be made of plastics or to be used with pipes made of plastics	F16L 47/00
Specially adapted for pipes of brittle material	F16L 49/00

References out of a residual place

Examples of places in relation to which this place is residual:

Non-disconnectable pipe joints	F16L 13/00
Screw-threaded joints	F16L 15/00
Joints adapted to sealing by fluid pressure	F16L 17/00
Joints in which sealing surfaces are pressed together by means of a member, e.g. swivel nut	F16L 19/00
Joints with sleeve or socket	F16L 21/00
Flanged joints	F16L 23/00

F16L 25/009

{Combination of a quick-acting type coupling and a conventional one}

Definition statement

This place covers:

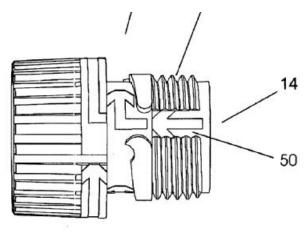


Figure 3

F16L 25/01

specially adapted for realising electrical conduction between the two pipe ends of the joint or between parts thereof

References

Informative references

Attention is drawn to the following places, which may be of interest for search:

Electrically-conductive connections between or with tubular conductors	F16L 47/00
--	------------

F16L 25/02

Electrically insulating joints or couplings

References

Informative references

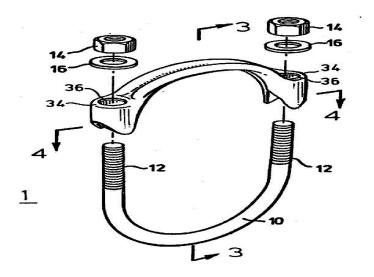
Insulating bodies in general	<u>H01B</u>

F16L 25/04

comprising a collar or ring having a threaded pin rigid with the pipe-encircling member

Definition statement

This place covers:

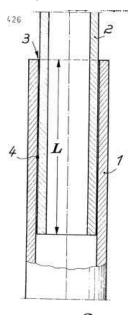


F16L 25/10

Sleeveless joints between two pipes, one being introduced into the other

Definition statement

This place covers:



F16L 27/00

Adjustable joints, Joints allowing movement (of the quick-acting type F16L 37/50; for double-walled or multi-channel pipe assemblies F16L 39/04; {connecting arrangements or other fittings specially adapted to be made of plastics or to be used with pipes made of plastics F16L 47/00; connecting arrangements specially adapted for pipes of brittle material F16L 49/00})

References

Limiting references

This place does not cover:

Couplings of the quick-acting type	F16L 37/50
For double-walled or multi-channel pipes or assemblies	F16L 39/04
Connecting arrangements or other fittings specially adapted to be made of plastics or to be used with pipes made of plastics	F16L 47/00
Specially adapted to be used with pipes of brittle material	F16L 49/00

Application-oriented references

Examples of places where the subject matter of this place is covered when specially adapted, used for a particular purpose, or incorporated in a larger system:

Connections between hoses and sprayers	B05B
' '	

Informative references

Attention is drawn to the following places, which may be of interest for search:

Branching pipes, wherein the branch pipes are moveable	F16L 41/18
--	------------

F16L 27/02

Universal joints, i.e. with mechanical connection allowing angular movement or adjustment of the axes of the parts in any direction

References

Informative references

Articulated hoses made of rigid material	F16L 11/18

F16L 27/04

with partly spherical engaging surfaces

References

Informative references

Attention is drawn to the following places, which may be of interest for search:

Joints with, between the surfaces, a flexible element which undergoes	F16L 27/103
shear and flexure	

F16L 27/047

held in place by a screwed member having an internal spherical surface

Definition statement

This place covers:

joints held together with a swivel nut

F16L 27/08

allowing adjustment or movement only about the axis of one pipe

References

Informative references

Swivel joints in hose lines for flushing boreholes	E21B 21/02

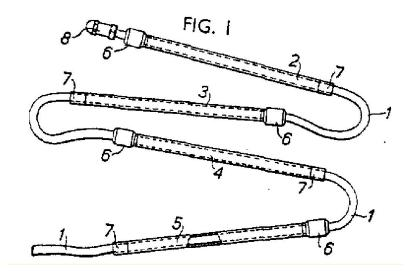
F16L 27/0861

{Arrangements of joints with one another and with pipes or hoses}

Definition statement

This place covers:

e.g.



F16L 27/12

allowing substantial longitudinal adjustment or movement (by use of screw-thread F16L 15/02)

References

Limiting references

This place does not cover:

Joint allowing movement by use of screw-threads	F16L 15/02
---	------------

Informative references

Attention is drawn to the following places, which may be of interest for search:

Telescopic bends	F16L 43/006
•	·

F16L 29/00

Joints with fluid cut-off means (quick-acting joints with cut-off means F16L 37/28)

Definition statement

This place covers:

The fluid cut off means must be a part of, or functionally associated with the connection, not just a valve in a pipe, otherwise its classified only with the valves F16K

References

Limiting references

This place does not cover:

Couplings of the quick-acting type with cut-off means	F16L 37/28
---	------------

Informative references

Attention is drawn to the following places, which may be of interest for search:

Valves, taps and cocks in general	<u>F16K</u>
-----------------------------------	-------------

F16L 29/02

with a cut-off device in one of the two pipe ends, the cut-off device being automatically opened when the coupling is applied

References

Informative references

Attention is drawn to the following places, which may be of interest for search:

Screw joints without cut-off devices	<u>F16L 19/00</u>
--------------------------------------	-------------------

F16L 29/04

with a cut-off device in each of the two pipe ends, the cut-off devices being automatically opened when the coupling is applied

References

Informative references

Attention is drawn to the following places, which may be of interest for search:

Screw joints without cut-off devices	F16L 19/00
--------------------------------------	------------

F16L 31/00

Arrangements for connecting hoses to one another or to flexible sleeves (F16L 33/00 takes precedence)

Definition statement

This place covers:

hoses directly connected to each other

References

Limiting references

This place does not cover:

Arrangements for connecting hose to rigid members	F16L 33/00
Rigid hose connectors, i.e. single members engaging both hoses	F16L 33/00

F16L 33/00

Arrangements for connecting hoses to rigid members; Rigid hose connectors, i.e. single members engaging both hoses

References

Application-oriented references

Examples of places where the subject matter of this place is covered when specially adapted, used for a particular purpose, or incorporated in a larger system:

Hose couplings specially adapted for suction cleaners	A47L 9/24
---	-----------

Informative references

Attention is drawn to the following places, which may be of interest for search:

Hand tools per se for inserting fittings into hoses	<u>B25B 27/10</u>
---	-------------------

F16L 33/02

Hose-clips

References

Informative references

Attention is drawn to the following places, which may be of interest for search:

Covering leaks in pipes or hoses	F16L 55/16
----------------------------------	------------

F16L 33/025

tightened by deforming radially extending loops or folds

Definition statement

This place covers:

e.g. Oetiker ears

F16L 33/14

with a taping-bolt, i.e. winding up the end of the hose-encircling member

Definition statement

This place covers:

e.g. fastening means working like a sardine-can opener

F16L 33/26

specially adapted for hoses of metal

Definition statement

This place covers:

corrugated hoses

F16L 35/00

Special arrangements used in connection with end fittings of hoses, e.g. safety or protecting devices

Definition statement

This place covers:

safety housings; devices against unauthorized use, anti-kink devices for pipe ends; pressure relief devices

F16L 37/00

Couplings of the quick-acting type (radially binding sleeves <u>F16L 17/04</u>, <u>F16L 21/06</u>; connecting hoses to rigid members <u>F16L 33/00</u>; connections made automatically when vehicles are brought together <u>B60D</u>, <u>B61G</u>; specially adapted for lubricating devices <u>F16N 21/00</u>)

Definition statement

This place covers:

Joints wherein the connection is established by one or two simple quick movements

References

Limiting references

This place does not cover:

Radially binding sleeves	F16L 17/04, F16L 21/06
Connecting hoses to rigid members	F16L 33/00
Connections made automatically when vehicles are brought together	B60D, B61G
Specially adapted for lubricating devices	F16N 21/00

Application-oriented references

Examples of places where the subject matter of this place is covered when specially adapted, used for a particular purpose, or incorporated in a larger system:

Connections between hoses and sprayers	<u>B05B</u>

Informative references

Welded connections or screwed connections	F16L 13/00, F16L 15/00
---	------------------------

in which the connection is maintained only by friction of the parts being joined (F16L 37/22 takes precedence)

Definition statement

This place covers:

Couplings that can be separated by force, e.g. pulling strongly

References

Limiting references

This place does not cover:

Connections maintained by means of balls, rollers or helical springs	F16L 37/22
under radial pressure between the parts	

F16L 37/084

combined with automatic locking

Definition statement

This place covers:

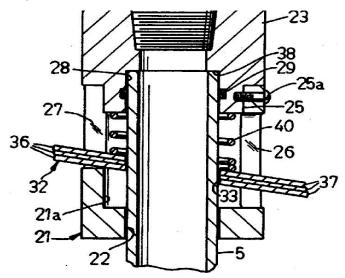
Joints wherein the connection is established by one simple quick movement: simply push the two pipe ends together: "click"

F16L 37/0844

{by means of a ring pivoting so as to lie against the tube}

Definition statement

This place covers:

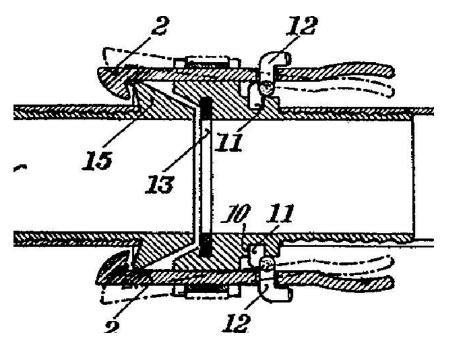


{rocking freely}

Definition statement

This place covers:

Couplings with rigid hook members which can pivot

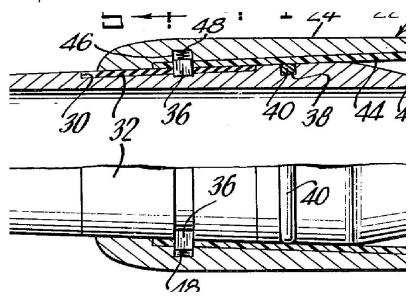


F16L 37/086

by means of latching members pushed radially by spring-like elements

Definition statement

This place covers:



References

Limiting references

This place does not cover:

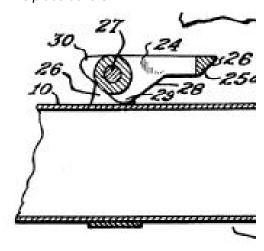
Radially moved latching members forming a ring	F16L 37/0841
--	--------------

F16L 37/096

by means of hooks hinged about an axis

Definition statement

This place covers:



F16L 37/10

using a rotary external sleeve or ring on one part

Definition statement

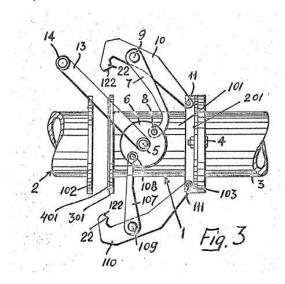
This place covers:

Joints wherein the connection is established by two simple quick movements: Pushing the two pipe ends together plus an additional second action; an action to achieve the locking

{using hooks hinged about an axis placed behind a flange and which act behind the other flange}

Definition statement

This place covers:

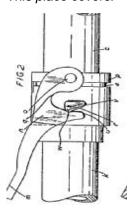


F16L 37/16

Joints tightened by the action of a wedge-shaped hinged hooks

Definition statement

This place covers:

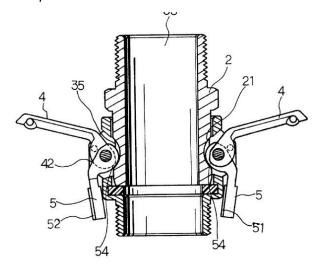


GB607402

Joints tightened by eccentrics or rotatable cams

Definition statement

This place covers:



US5904380

F16L 37/248

Bayonet-type couplings

Definition statement

This place covers:

Joints wherein the locking pins are visible in closed position

F16L 37/252

the male part having lugs on its periphery penetrating in the corresponding slots provided in the female part

Definition statement

This place covers:

Bayonet type couplings with male part having external lugs, wherein the locking pins are not visible in closed position

adjustable; allowing movement of the parts joined

References

Informative references

Attention is drawn to the following places, which may be of interest for search:

Adjustable joints in general	F16L 27/00
Joints for double-walled or multi-channel pipes or pipe assemblies	F16L 37/56

F16L 39/00

Joints or fittings for double-walled or multi-channel pipes or pipe assemblies

References

Limiting references

This place does not cover:

Joints of the quick acting type	F16L 37/56
---------------------------------	------------

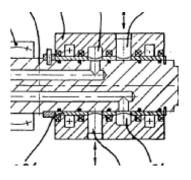
F16L 39/04

allowing adjustment or movement {(of the multiline swivel type F16L 39/06)}

Definition statement

This place covers:

Connections wherein the different lines turn together



References

Limiting references

This place does not cover:

,	
Joints of the multiple swivel type	F16L 39/06

Informative references

Joints allowing adjustment or movement in general F16L 27/0	<u>00</u>
---	-----------

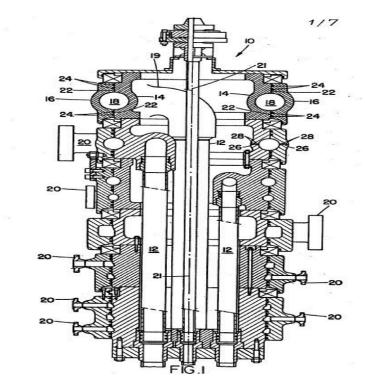
F16L 39/06

of the multiline swivel type, e.g. comprising a plurality of axially mounted modules

Definition statement

This place covers:

Connections wherein the different lines are independently turnable



FR2538875

F16L 41/00

Branching pipes; Joining pipes to walls (F16L 39/00 takes precedence {; characterised by couplings of the quick-acting type F16L 37/008; specially adapted to be made of plastics or to be used with pipes made of plastics F16L 47/26 })

Definition statement

This place covers:

joining pipes to walls of other pipes

References

Limiting references

This place does not cover:

The branch pipe being joint to the main pipe or the wall by a coupling of the quick acting type	F16L 37/008
Joints or fittings for double-walled or multi-channel pipes or pipe assemblies	<u>F16L 39/00</u>

Specially adapted to be made of plastics or to be used with pipes made of	F16L 47/26
plastics	

Informative references

Attention is drawn to the following places, which may be of interest for search:

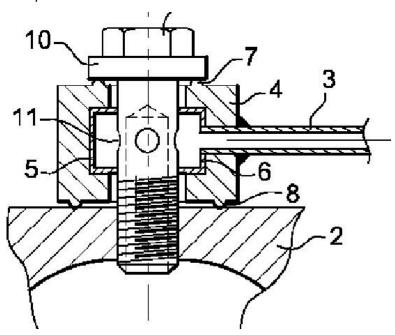
Pipes passing through walls	F16L 5/00
Connectors not designed for conveying fluid	F16B 9/00

F16L 41/005

{adjustable and comprising a hollow threaded part in an opening}

Definition statement

This place covers:



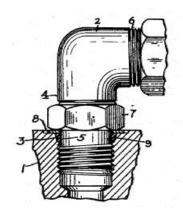
FR2538875

F16L 41/007

{adjustable and comprising a bend}

Definition statement

This place covers:



DE1475792

F16L 41/03

comprising junction pieces for four or more pipe members

Definition statement

This place covers:

e.g. manifolds

References

Informative references

Attention is drawn to the following places, which may be of interest for search:

Manifolds for hydraulics and pneumatics	F15B 13/0807
---	--------------

F16L 41/04

Tapping pipe walls, i.e. making connections through the walls of pipes while they are carrying fluids; Fittings therefor

References

Limiting references

This place does not cover:

Tapping means specially adapted for plastic pipes	F16L 47/34

F16L 41/045

{without removal of material (F16L 41/065 takes precedence)}

Definition statement

This place covers:

e.g. the tapping means piercing the wall

F16L 41/065

{without removal of material}

Definition statement

This place covers:

e.g. the tapping means piercing the wall by using guidance on attaching means embracing the pipe

F16L 41/082

{Non-disconnectible joints, e.g. soldered, adhesive or caulked joints}

References

Informative references

Attention is drawn to the following places, which may be of interest for search:

Non-disconnectible pipe joints in general	<u>F16L 13/00</u>
---	-------------------

F16L 43/00

Bends; Siphons (with cleaning apertures F16L 45/00)

References

Limiting references

This place does not cover:

Bends with cleaning apertures	F16L 45/00

Application-oriented references

Examples of places where the subject matter of this place is covered when specially adapted, used for a particular purpose, or incorporated in a larger system:

Expansion-compensation arrangements making use of bends	F16L 51/04
Odour seals for basins	E03C 1/18
Siphons for water-closets	E03D 11/18
Siphons in general	F04F 10/00

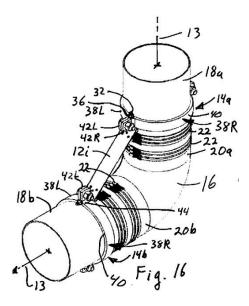
F16L 43/02

adapted to make use of special securing means

Definition statement

This place covers:

e.g. stress relief devices holding the pipe on both sides of the bend



US2010244437

F16L 45/00

Pipe units with cleaning aperture and closure therefor

References

Informative references

Attention is drawn to the following places, which may be of interest for search:

Means for stopping flow from or in pipes or hoses	F16L 55/10
Launching or retrieval of pigs or moles	F16L 55/46

F16L 47/00

Connecting arrangements or other fittings specially adapted to be made of plastics or to be used with pipes made of plastics {(connections for hoses of plastics F16L 33/006)}

Relationships with other classification places

Not covered are fittings made of plastic or which are used with plastic pipes, but are not specially adapted therefor, e.g. if they could be made of any other material without any adaptations. These fittings are classified in the general groups for the respective connections.

References

Limiting references

This place does not cover:

Connections for hoses of plastics	F16L 33/006

Informative references

Attention is drawn to the following places, which may be of interest for search:

Rigid pipes of plastics	F16L 9/12
Bends or siphons	F16L 43/008

F16L 47/02

Welded joints; Adhesive joints

References

Informative references

Attention is drawn to the following places, which may be of interest for search:

Non-disconnnectible pipe-joints in general	F16L 13/00
, , ,	

F16L 47/04

with a swivel nut or collar engaging the pipe

References

Informative references

Attention is drawn to the following places, which may be of interest for search:

Joints in which sealing surfaces are pressed together by means of a	F16L 19/00
member screwed on or into one of the joint parts, in general	

F16L 47/06

with sleeve or socket formed by or in the pipe end

References

Informative references

Joints with sleeves or socket, in general	F16L 21/00

F16L 47/22

using shrink-down material

References

Informative references

Attention is drawn to the following places, which may be of interest for search:

In other than plastics	F16L 13/004
------------------------	-------------

F16L 49/00

Connecting arrangements, e.g. joints, specially adapted for pipes of brittle material, e.g. glass, earthenware

Relationships with other classification places

Not covered are joints of pipes of brittle material when the connection is not specially adapted therefor, e.g. if they could be made of any other material without any adaptations. These fittings are classified in the general groups for the respective connections.

References

Informative references

Attention is drawn to the following places, which may be of interest for search:

Sleeves, nipples of reduction pieces made of elastic material	F16L 21/005
---	-------------

F16L 49/06

Joints in which sealing surfaces are pressed together by means of a member, e.g. swivel nut, screwed on, or into, one of the joint parts

References

Informative references

Attention is drawn to the following places, which may be of interest for search:

Joints in which sealing surfaces are pressed together by means of a	F16L 19/00
member screwed on or into one of the joint parts, in general	

F16L 49/08

Adjustable joints; Joints allowing movement

References

Informative references

Adjustable joints, in general	F16L 27/00

F16L 51/00

Expansion-compensation arrangements for pipe-lines (telescopic pipes F16L 27/12)

References

Limiting references

This place does not cover:

T	E40L 07/40
Telescopic pipes	F16L 27/12

Informative references

Attention is drawn to the following places, which may be of interest for search:

Hangers or supports for pipes with special provision allowing movement	F16L 3/16
of the pipes	

F16L 51/02

making use of bellows or an expansible folded or corrugated tube

References

Application-oriented references

Examples of places where the subject matter of this place is covered when specially adapted, used for a particular purpose, or incorporated in a larger system:

Bellows that are intended to provide adjustment or movement to the	F16L 27/107
coupling	

Informative references

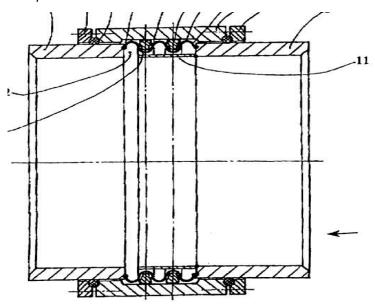
Rigid corrugated pipes	F16L 9/06
Corrugated hoses made of rigid material	F16L 11/15

F16L 51/028

{with the expansion or contraction of each corrugation being limited}

Definition statement

This place covers:



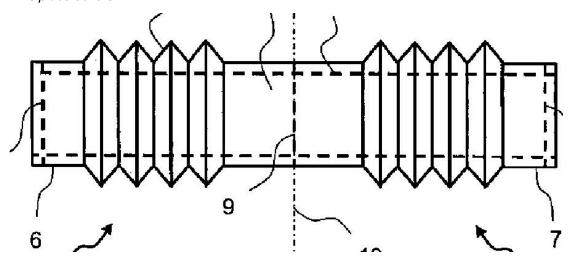
US6422611

F16L 51/03

comprising two or more bellows

Definition statement

This place covers:



DE102007052243

F16L 53/00

Heating of pipes or pipe systems; Cooling of pipes or pipe systems

References

Application-oriented references

Examples of places where the subject matter of this place is covered when specially adapted, used for a particular purpose, or incorporated in a larger system:

Heating or cooling of hoses	F16L 11/12
Devices for preventing freezing of pipes in water main or service pipe systems	E03B 7/12
Devices for thawing frozen pipes in water main or service pipe systems	E03B 7/14

Informative references

Attention is drawn to the following places, which may be of interest for search:

Heating or cooling of valves	F16K 31/002
Pipe-line systems, pipe-lines	<u>F17D</u>
Heat exchangers	<u>F28D</u>

F16L 55/00

Devices or appurtenances for use in, or in connection with, pipes or pipe systems (the preceding groups and groups F16L 57/00, F16L 59/00 take precedence; repairing or joining pipes on or under water F16L 1/26; nozzles B05B; cleaning of pipes B08B 9/02; {arrangements of draining devices for water main or service pipe systems E03B 7/08;} devices for preventing bursting of water pipes by freezing E03B 7/10; {draining devices for hydrants E03B 9/14;} for domestic plumbing installations E03C 1/00; {steam traps for draining of liquids from enclosures containing gases or vapours F16T}; arrangements for sealing leaky tubes or conduits of heat-exchangers F28F 11/00)

Definition statement

This place covers:

Devices for use in, or in connection with pipes or pipe systems that are not covered by groups F16L 1/00 - F16L 53/00, F16L 57/00, F16L 59/00, e.g. damping devices, means for stopping flow, devices for covering leaks, pigs or moles, preventing accumulation of dirt.

References

Limiting references

This place does not cover:

Repairing or joining pipes on or under water	F16L 1/26
Cleaning of pipes	B08B 9/02
Devices for preventing bursting of water pipes by freezing	E03B 7/10

Application-oriented references

Examples of places where the subject matter of this place is covered when specially adapted, used for a particular purpose, or incorporated in a larger system:

Arrangements of draining devices for water main or service pipe systems	E03B 7/08
Draining devices for hydrants	E03B 9/14
Devices for domestic plumbing installations	E03C 1/00
Arrangements for sealing leaky tubes or conduits of heat-exchangers	F28F 11/00

Informative references

Attention is drawn to the following places, which may be of interest for search:

Nozzles <u>B05B</u>	Nozzles	<u>B05B</u>
---------------------	---------	-------------

F16L 55/02

Energy absorbers; Noise absorbers (in valves F16K 47/00)

References

Limiting references

This place does not cover:

Means in valves for absorbing fluid energy	<u>F16K 47/00</u>
--	-------------------

Informative references

Attention is drawn to the following places, which may be of interest for search:

Springs, shock absorbers, means for damping vibration in general	<u>F16F</u>

F16L 55/027

Throttle passages

References

Informative references

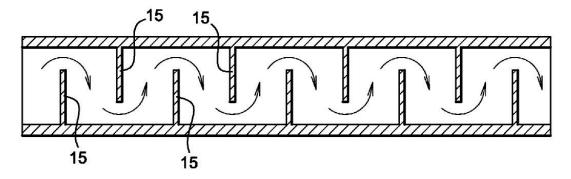
Influencing flow of fluids	F15D 1/00
Control of fluid flow	G05D 7/00

F16L 55/02736

{using transversal baffles defining a tortuous path}

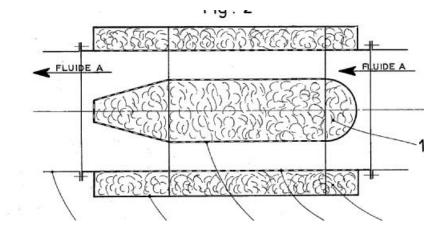
Definition statement

This place covers:



FR2942018

This group covers



FR2447069

F16L 55/04

Devices damping pulsations or vibrations in fluids {(<u>F16L 55/02</u> takes precedence)}

References

Limiting references

This place does not cover:

Energy absorbers; Noise absorbers	F16L 55/02
-----------------------------------	------------

Informative references

Counter-acting cavitation in pumps	F04B 39/00
Springs, shock absorbers, means for damping vibration in general	<u>F16F</u>

Informative references

Means in valves for absorbing fluid energy	<u>F16K 47/00</u>
--	-------------------

F16L 55/05

Buffers therefor

References

Informative references

Attention is drawn to the following places, which may be of interest for search:

F16L 55/053

the gas in the reservoir being separated from the fluid in the pipe

Definition statement

This place covers:

pneumatic reservoirs having a membrane

F16L 55/07

Arrangement or mounting of devices, e.g. valves, for venting or aerating or draining (apparatus for draining <u>F16T</u>)

References

Limiting references

This place does not cover:

Apparatus for draining	<u>F16T</u>

Informative references

Attention is drawn to the following places, which may be of interest for search:

Arrangement of draining devices in water supply systems	E03B 7/08
Venting or aerating devices per se	F16K 24/00

F16L 55/09

Air conditioning, e.g. de-watering, in pneumatic systems

References

Informative references

Air conditioning in general	F24F
-----------------------------	------

F16L 55/11

Plugs {(F16L 55/128 takes precedence)}

Definition statement

This place covers:

Closing means which can be fixed inside the pipe end

References

Limiting references

This place does not cover:

In situ expandable members introduced axially into pipes or hoses	F16L 55/128
---	-------------

F16L 55/115

Caps {(F16L 55/1286 takes precedence)}

Definition statement

This place covers:

Closing means which can be fixed on the outside of the pipe end

References

Limiting references

This place does not cover:

In situ expandable caps introduced axially into pipes or hoses	F16L 55/1286
--	--------------

F16L 55/165

a pipe {or flexible liner} being inserted in the damaged section

References

Informative references

Attention is drawn to the following places, which may be of interest for search:

Drataction against sourceion	E4CL E0/40
Protection against corrosion	<u>F16L 58/10</u>

F16L 55/17

by means of rings, bands or sleeves pressed against the outside surface of the pipe or hose

Definition statement

This place covers:

also two half sleeves for covering leaks in pipes from outside the pipe

References

Informative references

Attention is drawn to the following places, which may be of interest for search:

Hose-clips for connecting hoses to rigid members F16L 33/02	Hose-clips for connecting hoses to rigid members	F16L 33/02
---	--	------------

F16L 55/179

specially adapted for bends, branch units, branching pipes or the like

References

Informative references

Attention is drawn to the following places, which may be of interest for search:

Pigs or moles specially adapted to work at or near a junction between a	F16L 55/265
main and a lateral pipe	

F16L 55/18

Appliances for use in repairing pipes (F16L 55/10 takes precedence)

References

Limiting references

This place does not cover:

Means for stopping flow from or in pipes or hoses	F16L 55/10

Informative references

Attention is drawn to the following places, which may be of interest for search:

Pigs or moles for pipes, in general	F16L 55/26
-------------------------------------	------------

F16L 55/24

Preventing accumulation of dirt or other matter in the pipes, e.g. by traps, by strainers

References

Informative references

Cleaning of pipes	<u>B08B</u>
Preventing accumulation in pneumatic conveyors	B65G 53/521

F16L 55/26

Pigs or moles, i.e. devices movable in a pipe or conduit with or without selfcontained propulsion means

Definition statement

This place covers:

General features of pigs or moles for use in pipes or pipe systems

Relationships with other classification places

Special adaptations of pigs or moles for the use in pipes or pipe systems as defined in Note 1. are classified only in the corresponding place of the Note.

General features of pigs or moles, e.g. propulsion means, not specially adapted to the use in pipes or pipe systems as defined in Note 1. are classified in F16L 55/26 and subgroups.

References

Informative references

Attention is drawn to the following places, which may be of interest for search:

Tunnel railway systems	B61B 13/10
Conveying articles through pipes or tubes, e.g. tube mail systems	B65G 1/00

F16L 57/00

Protection of pipes or objects of similar shape against external or internal damage or wear ({protection under water F16L 1/123;} supporting of pipes inside other pipes or sleeves F16L 7/00; used in connection with end fittings of hoses F16L 35/00; protection thereof during transport B65D 59/00)

References

Limiting references

This place does not cover:

Protection under water	F16L 1/123
Supporting of pipes inside other pipes or sleeves	F16L 7/00
Used in connection with end fittings or hoses	F16L 35/00
Protecting of pipes during transport	B65D 59/00

Application-oriented references

Examples of places where the subject matter of this place is covered when specially adapted, used for a particular purpose, or incorporated in a larger system:

	E00D 0=/10=
For steam boilers	F22B 37/107

Informative references

Attention is drawn to the following places, which may be of interest for search:

For tubular articles not conveying fluid	B65D 59/02
--	------------

F16L 57/06

against wear (F16L 57/04 takes precedence)

References

Limiting references

This place does not cover:

Protection against fire or sources of extreme heat	F16L 57/04

Informative references

Attention is drawn to the following places, which may be of interest for search:

Wear protection of pipes conveying material in bulk, e.g. concrete	B65G 53/523
--	-------------

F16L 58/00

Protection of pipes or pipe fittings against corrosion or incrustation (compound tubes <u>F16L 9/14</u>)

References

Limiting references

This place does not cover:

Compound tubes	F16L 9/14

Informative references

Attention is drawn to the following places, which may be of interest for search:

Supporting of pipes inside other pipes or sleeves	F16L 7/00
Cleaning pipes or tubes	B08B 9/02
Cathodic corrosion protection	<u>C25F</u>

F16L 58/02

by means of internal or external coatings

References

Informative references

Coatings for thermal insulation	F16L 59/00
Methods or machines for applying coatings	B28B 11/04, B28B 21/94

F16L 58/04

Coatings characterised by the materials used (F16L 58/16 takes precedence)

References

Limiting references

This place does not cover:

Coatings in the form of a bandage	F16L 58/16
1	

Informative references

Attention is drawn to the following places, which may be of interest for search:

Compositions of coatings	<u>C04B</u>
--------------------------	-------------

F16L 58/16

the coating being in the form of a bandage

References

Informative references

Attention is drawn to the following places, which may be of interest for search:

Apparatus for covering cores by winding	B65H 81/00
---	------------

F16L 58/18

specially adapted for pipe fittings

References

Informative references

Attention is drawn to the following places, which may be of interest for search:

Non-disconnectible joints of coated pipes	F16L 13/0254
Screw joints for coated pipes comprising pipes with collars or flanges	F16L 19/0243

F16L 59/00

Thermal insulation in general

Definition statement

This place covers:

Thermal insulation for pipes or hoses or pipe cover elements, or in general, e.g. when no other special application of the insulation is given. This group does not cover materials for thermal insulation, which are classified in the specific groups for the materials.

References

Application-oriented references

Examples of places where the subject matter of this place is covered when specially adapted, used for a particular purpose, or incorporated in a larger system:

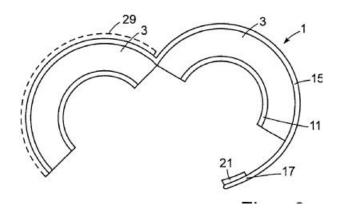
Heat, sound insulation in buildings	<u>E04B</u>
Heat insulation of steam engines	F01B 31/08
Heat insulation in rotary piston machines	F01C 21/06
Thermal or acoustic insulation for combustion engines	F02B 77/11
Heat insulation of pumps	F04C 29/04
Thermal insulation of pressure vessels	F17C 1/12
Vessels not under pressure, with provision for insulation	F17C 3/02
For refrigerators	<u>F25D</u>

F16L 59/023

{with a hinge opposite the slit}

Definition statement

This place covers:



DE202005004339U

F16L 59/06

Arrangements using an air layer or vacuum

Definition statement

This place covers:

Arrangements using an air layer or vacuum, air meaning any type of gas

F16L 59/12

Arrangements for supporting insulation from the wall or body insulated, e.g. by means of spacers between pipe and heat-insulating material; Arrangements specially adapted for supporting insulated bodies

References

Informative references

Attention is drawn to the following places, which may be of interest for search:

Pipe supports allowing movement in axial direction	F16L 3/18
--	-----------

F16L 59/121

{for pipes passing through walls or partitions}

References

Informative references

Attention is drawn to the following places, which may be of interest for search:

Devices for use where pipes, cables or protective tubing pass through	F16L 5/00
walls or partition in general	

F16L 59/141

{in which the temperature of the medium is below that of the ambient temperature (rigid pipes of wood F16L 9/006; vacuum insulation F16L 59/065)}

Definition statement

This place covers:

insulation for pipes conveying cryogenic fluids

F16L 59/16

Arrangements specially adapted to local requirements at flanges, junctions, valves or the like

References

Informative references

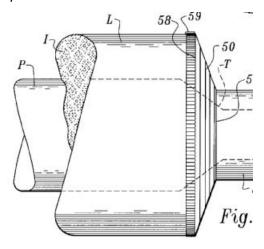
Means in or on valves for heating or cooling	F16K 49/00
--	------------

F16L 59/166

{covering the end of an insulated section}

Definition statement

This place covers:



US6752176

F16L 59/21

adapted for expansion-compensation devices

References

Informative references

Expansion-compensation arrangements for pie-lines	F16L 51/00
---	------------